

Contents lists available at ScienceDirect

# Science of the Total Environment



journal homepage: www.elsevier.com/locate/scitotenv

# Acidification of European croplands by nitrogen fertilization: Consequences for carbonate losses, and soil health

Kazem Zamanian<sup>a, b, \*</sup>, Ruhollah Taghizadeh-Mehrjardi<sup>c</sup>, Jingjing Tao<sup>d</sup>, Lichao Fan<sup>d</sup>, Sajjad Raza<sup>b</sup>, Georg Guggenberger<sup>a</sup>, Yakov Kuzyakov<sup>e, f</sup>

<sup>a</sup> Institute of Soil Science, Leibniz University of Hannover, Herrenhäuser Str. 2, 30419 Hannover, Germany

<sup>b</sup> School of Geographical Sciences, Nanjing University of Information, Science and Technology, Nanjing 210044, China

<sup>2</sup> Faculty of Agriculture and Natural Resources, Ardakan University, Ardakan, Iran

<sup>d</sup> College of Natural Resources and Environment, Northwest A&F University, Key Laboratory of Plant Nutrition and the Agri-environment in Northwest China, MOA,

Yangling 712100, Shaanxi, China

Soil Science of Temperate Ecosystems, University of Göttingen, Büsgenweg 2, 37077 Göttingen, Germany

<sup>f</sup> Peoples Friendship University of Russia (RUDN University), 117198 Moscow, Russia

# HIGHLIGHTS

# GRAPHICAL ABSTRACT

- Nitrogen fertilization annually adds 6.1  $\times~10^7$  kmol  $H^+$  to European croplands.
- Strong acidification of 2.6  $\times$  10<sup>6</sup> ha of European croplands within the next 50 vears
- · Lost soil carbonate stocks by acidification correspond to 1.5 % of EU budget for 2023.

# ARTICLE INFO

Editor: Wei Shi

Keywords: Land-use sustainability Land management Global changes Carbon cycle Food security

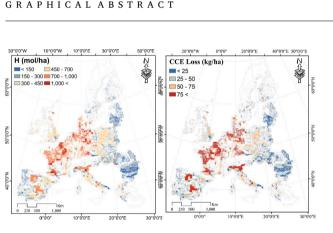
# ABSTRACT

Soil acidification is an ongoing problem in intensively cultivated croplands due to inefficient and excessive nitrogen (N) fertilization. We collected high-resolution data comprising 19,969 topsoil (0-20 cm) samples from the Land Use and Coverage Area frame Survey (LUCAS) of the European commission in 2009 to assess the impact of N fertilization on buffering substances such as carbonates and base cations. We have only considered the impacts of mineral fertilizers from the total added N, and a N use efficiency of 60 %. Nitrogen fertilization adds annually  $6.1 \times 10^7$  kmol H<sup>+</sup> to European croplands, leading to annual loss of  $6.1 \times 10^9$  kg CaCO<sub>3</sub>. Assuming similar acidification during the next 50 years, soil carbonates will be completely removed from  $3.4 \times 10^6$  ha of European croplands. In carbonate-free soils, annual loss of  $2.1 \times 10^7$  kmol of basic cations will lead to strong acidification of at least 2.6 million ha of European croplands within the next 50 years. Inorganic carbon and basic cation losses at such rapid scale tremendously drop the nutrient status and production potential of croplands. Soil liming to ameliorate acidity increases pH only temporarily and with additional financial and environmental costs. Only the

\* Corresponding author at: Institute of Soil Science, Leibniz University of Hannover, Herrenhäuser Str. 2, 30419 Hannover, Germany. E-mail address: zamanians@yahoo.com (K. Zamanian).

#### https://doi.org/10.1016/j.scitotenv.2024.171631

Received 23 November 2023; Received in revised form 28 February 2024; Accepted 8 March 2024 Available online 11 March 2024 0048-9697/© 2024 The Authors. Published by Elsevier B.V. This is an open access article under the CC BY license (http://creativecommons.org/licenses/by/4.0/).



direct loss of soil carbonate stocks and compensation of carbonate-related  $CO_2$  correspond to about 1.5 % of the proposed budget of the European commission for 2023. Thus, controlling and decreasing soil acidification is crucial to avoid degradation of agricultural soils, which can be done by adopting best management practices and increasing nutrient use efficiency. Regular screening or monitoring of carbonate and base cations contents, especially for soils, where the carbonate stocks are at critical levels, are urgently necessary.

# 1. Introduction

Acidification of agricultural soils is an ongoing process, which happens mostly because of fertilization, in particular by inefficient utilization of ammonium-based nitrogen (N) fertilizers (Goulding, 2016; Tian and Niu, 2015; Wu et al., 2022). Annually, about 110 million tons of N mostly as ammonium-base fertilizers such as urea is added to the global agricultural soils (FAO, 2022), where through nitrification process, ammonium turns to nitrate, and concomitantly releases protons into the soil (Eq. 1–3). There will be no net soil acidity if plants take up all of the nitrate, because roots have to release equivalent amounts of hydroxyl ions to the soil solution to keep the plant's internal charge density balanced (Bolan et al., 1991; De Vries and Breeuwsma, 1987; Guan et al., 2022).

$$CO(NH_2)_2 + H_2O \rightarrow 2NH_3 + CO_2^{\uparrow}$$
<sup>(1)</sup>

 $NH_3 + H_2O \rightarrow NH_4^+ + OH^-$ (2)

$$NH_4^+ + OH^- + 2O_2 \rightarrow NO_3^- + H^+ + 2H_2O$$
 (3)

N use efficiency is on average about 50 % in the whole world and about 60 % in the European croplands (Zhang et al., 2015). This means 50 % of the unconsumed fertilizer N provides a strong source of soil acidity (Eq. 3) (Dal Molin et al., 2020; Hao et al., 2020; Zhang et al., 2021a). Even if crops take up all N in form of ammonium, it will still acidify the soils because roots will release the equivalent amount of protons to the rhizosphere (Custos et al., 2020). Despite very-well known consequences of acidification for vegetation growth and human nutrition, the extend of such effects on a large scale and on the stability of the whole ecosystem are missing. This is of crucial importance to see the drawbacks of soil acidification on continental or global scales instead of limiting to the farm scales.

Soils counteract acidification through various buffering substances, such a carbonate minerals (Bowman et al., 2008; Raza et al., 2020), which are dissolved and lost mainly as CO<sub>2</sub> during acidity neutralization (Eq. 4) (Sharififar et al., 2023). As a result, inorganic carbon stocks gradually decrease, and can be completely exhausted under continuous acidification (Tao et al., 2022; Wu et al., 2022). Besides being a strong buffering substance (de Vries et al., 1994; Li et al., 2023; Zhu et al., 2018), carbonates directly and indirectly (via adjusting pH or increasing concentration of base cations in solution) increase soil aggregation (Fernández-Ugalde et al., 2011; Safar and Whalen, 2023) and the stability of soil organic matter (Rowley et al., 2018, 2020), control the activity and structure of microorganisms (Lauber et al., 2009; Li et al., 2018; Schlatter et al., 2020) as well as their biodiversity (Guo et al., 2010; Pabian and Brittingham, 2012), and finally determine nutrients cycling and availability (De Vries and Breeuwsma, 1987; Kemmitt et al., 2006; Zheng et al., 2021). Therefore, carbonate losses due to acidification can adversely affect soil health and productivity (Zamanian et al., 2021; Zamanian and Kuzyakov, 2022; Raza et al., 2024).

$$CaCO_3 + H^+ + H_2O \rightarrow Ca^{2+} + OH^- + CO_2^{\uparrow}$$
(4)

In carbonate-free soils or following complete exhaustion of carbonate minerals by acid neutralization, silicates (e.g. Eq. 5) and exchangeable base cations on surface of clay minerals and organic compounds (Eq. 6) are dominant buffering substances. Over the time while buffering pH value between 6.5 down to about 4.5 (Li et al., 2023), the percentage of basic cations such as calcium (Ca<sup>2+</sup>), magnesium (Mg<sup>2+</sup>) and

potassium (K<sup>+</sup>) on the exchangeable sites, defined as base saturation (Eq. 7) declines and the easily weatherable minerals disappear (Haynes and Swift, 1986; Lucas et al., 2011; Tian and Niu, 2015; Yu et al., 2020). Note that the lost cations cannot generally be compensated via cations released by silicates weathering over decadal to centennial periods as weathering of silicates, in contrast to carbonates is kinetically too slow (Cecchini et al., 2019; Fang et al., 2023; Slessarev et al., 2016). Since these cations are nutrients, the crop growth and the yield, especially when the pH value falls below 5.5 will considerably decrease (Haynes and Swift, 1986; Pan et al., 2020). At pH values about 5.5 or less, aluminum (Al) toxicity is a common problem (Eq. 8) (Schroder et al., 2011; Zhu et al., 2018). Presence of free  $Al^{3+}$  ions in soil solution prevents root elongation (Haling et al., 2011; Matzner et al., 1986; Yang et al., 2013), where a weak rooting system declines nutrients and water uptake and consequently the crop growth. Furthermore, the concentration of Al<sup>3+</sup> and protons increases on exchangeable sites, decreases microbial activity, soil respiration and nutrients cycling (Blake et al., 1999; De Vries and Breeuwsma, 1987; Kemmitt et al., 2006; Li et al., 2018; Liu et al., 2022a; Xing et al., 2022). In addition, the toxicity of various ions like Fe<sup>3+</sup> (Fageria et al., 2008) as well as heavy metals released at low pH such as cadmium and lead (Vanstraalen and Bergema, 1995; Zhang et al., 2021b; Zhao et al., 2020) may decrease crops yield and quality.

$$CaAl_2Si_2O_8 + 6H_2O + 2H^+ \rightarrow Ca^{2+} + 2H_4SiO_4 + 2Al(OH)_3$$
 (5)

$$XM + nH^+ \rightarrow XH_n + M^{n+}$$
(6)

(X is the exchanger site, and M is an exchangeable cation with valence n)

Base saturation (BS, milli equivalent in 100 g soil)

= Sum of base cations/potential soil cation exchange capacity (7)

$$Al(OH)_3 + 3H^+ \rightarrow Al^{3+} + 3H_2O \tag{8}$$

Liming, i.e. addition of crushed limestone or other materials with liming effect such as biochar are usually recommended to increase soil pH (Dai et al., 2017; Wang et al., 2021). However, the financial capability to provide lime and labor to distribute that on the field may still prevent proper liming management (Goulding, 2016). Furthermore, neutralization of lime in soil is a considerable CO<sub>2</sub> source with consequences for global warming (Kuzyakov et al., 2021; Tao et al., 2022; Wang et al., 2021; Zamanian et al., 2018, 2021).

Soil acidification is thus a considerable global threat for sustainable crop production, which directly endangers food security (Zhu et al., 2020). Therefore, quantifying the acidification rate, and subsequent losses of carbonates and base cations are vital for devising policies and control measures. The main goals of this study are (i) to determine the rate of losses in acid neutralization capacity of soils at large-scale, i.e. within the European countries, (ii) to predict and locate the areas and soils, which are susceptible to complete decalcification or decreasing BS to less than 50 % in the next 50 years upon current N fertilization rates, and (iii) to determine the potential amount of CO2 emission from the lost carbonates or the applied lime. The soils in countries of the European Union (EU) are chosen as the study area, because long-term intensive land-use with high N fertilization rates have already imposed severe degradation to the soils (Serebrennikov et al., 2020), which are of highly importance for the global nutrition. In addition, a large number of point measurements over the continent, including all the data needed for this

research, are available by Land Use and Coverage Area frame Survey (LUCAS) of the European commission (Orgiazzi et al., 2018).

# 2. Materials and methods

We employed geospatial analysis techniques to assess the impact of nitrogen fertilization on agricultural croplands across the European Union (EU) countries. Our investigation comprised several significant stages (Fig. 1). Initially, we identified and delimited the EU's cropland areas, which allowed us to focus our analysis on the most relevant regions for our research questions. Secondly, we classified the soils within the study area into two categories based on their calcium carbonate content: carbonate-containing and carbonate-free soils. Thirdly, by considering N fertilization rates to both soil types, we evaluated various consequences of losses of calcium carbonate (i.e., soil inorganic carbon or SIC), changes in the area of carbonate-containing and carbonate-free soils, and reduction rates of base saturation, which can result in the development of acid soils with a pH value below 5.5. Moreover, to anticipate the long-term consequences of N fertilization on these soils, we conducted simulations spanning 50 years, assuming a constant fertilization rate as present. These simulations allowed us to assess the potential cumulative effects of N fertilization on soil acidification in the EU.

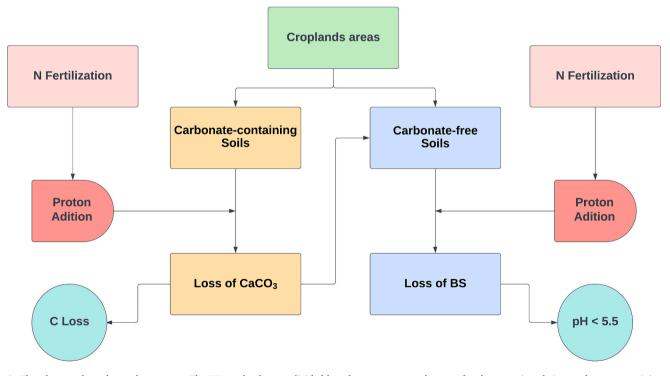
# 2.1. Study area

The 27 countries of the European Union (EU) and Great Britain cover an area of approximately 4.4 million square kilometers. The climate in EU is mainly temperate with mild to cold winters and warm summers, where the mean annual precipitation is around 300 mm in some parts of the Mediterranean region, to over 2000 mm in certain areas of the Alps and Scandinavia. The soils in EU exhibit remarkable variability, spanning from sandy soils in northern Europe to loamy soils in central and eastern Europe. Moreover, the EU soils have various physical, chemical, and biological properties, highlighting the importance of assessing the effects of agricultural practices, such as nitrogen fertilization, on soil quality and sustainability. The dominant land cover types across the EU countries consist of forests, croplands, grasslands, wetlands, urban areas, and water bodies (Büttner, 2014). The agricultural lands in the EU are essential for producing a wide range of crops, including cereals, vegetables, and fruits, and have been subjected to intensive nitrogen fertilization (van Egmond et al., 2002).

It is worth noting that our study area was limited to cropland area covering 135 million ha in 27 EU Member States and Great Britain and was based on the available maps of topsoil (0–20 cm) properties at the European scale (Ballabio et al., 2019) and the spatial patterns of global fertilizer application (Potter et al., 2010). As shown in Fig. 2, the agricultural lands were later classified into two categories based on their calcium carbonate content in the upper 20 cm: carbonate-containing and carbonate-free soils.

# 2.2. Datasets

The objective of this study was to evaluate the impact of N fertilizers on agricultural lands within the EU by utilizing a variety of freely available geospatial data sources. Table 1 and Fig. 3 present the datasets used in the study, along with a brief description of each. Soil data were extracted from the pan-European Land Use/Land Cover Area Frame Survey (LUCAS) topsoil database, which collected 19,969 topsoil (0–20 cm depth) samples from all EU countries in 2009 (Orgiazzi et al., 2018). The LUCAS project aims to monitor land use and land cover changes to support policymaking across the EU. The spatial distribution of soil properties, including cation exchange capacity (CEC), calcium carbonate equivalent (CCE), potential of hydrogen (pH), and bulk density (BD) were originally computed using machine learning methods based on the LUCAS data. Furthermore, the base saturation (BS) map was obtained



**Fig. 1.** Flowchart to show the work processes. The EU croplands were divided based on presence or absence of carbonate minerals into carbonate-containing and carbonate-free soils as the mechanism of acid neutralization differs among these groups. In carbonate-containing soils, acidification leads to loss of carbonate stocks, and the soils become carbonate-free over the time. In carbonate-free soils, acidification leads to the loss of base cations i.e. decreasing the base saturation percentage (BS). When the soil BS drops to about 50 %, the pH value will be about 5.5 or less and the soil generally becomes unsuitable for most of crops because of low nutrients availability and Al<sup>3+</sup> toxicity.

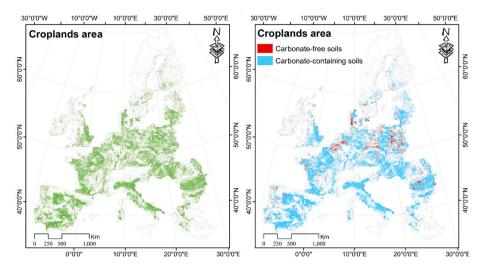


Fig. 2. (left) Croplands area (ca. 135 million ha) in the European Union (source: CORINE Land Cover) and (right) distribution of carbonate-containing (ca. 126 million ha) and carbonate-free soils (ca. 8.72 million ha) in 2019. Note that the calculated area of carbonate-containing and carbonate-free soils were based on the LUCAS dataset, where could also include the limed soils. Note that about 64 % of the carbonate-containing area has a carbonate content below 5 %.

Table 1List of geospatial data used in this study.

| Datasets     | Unit                       | Resolution (m) | Source                  |
|--------------|----------------------------|----------------|-------------------------|
| CEC*         | ${\rm cmol}~{\rm kg}^{-1}$ | 500            | (Ballabio et al., 2019) |
| CCE          | g kg <sup>-1</sup>         | 500            | (Ballabio et al., 2019) |
| pН           | _                          | 500            | (Ballabio et al., 2019) |
| BD           | $T m^{-3}$                 | 500            | (Ballabio et al., 2016) |
| BS           | %                          | 1000           | (Panagos et al., 2012)  |
| N fertilizer | kg ha <sup>-1</sup>        | 1000           | (Potter et al., 2010)   |

<sup>\*</sup> CEC: cation exchange capacity, CCE: calcium carbonate equivalent, BD: bulk density, BS: base saturation.

from the European Soil Database Maps (Panagos et al., 2012). The N fertilizer application map was obtained from the spatial patterns of global fertilizer application. A detailed and sophisticated methodology for computing fertilizer application rates that involved a rigorous and multi-stage process, integrating data from various sources to ensure comprehensive and consistent estimates is well described by (Potter et al., 2010).

# 2.3. GIS operations

After obtaining the geospatial data presented in Table 1, we converted the N fertilizer map (kg ha<sup>-1</sup> y<sup>-1</sup>) into mol H<sup>+</sup> ha<sup>-1</sup> y<sup>-1</sup> added to the soils using Eq. 9.

It is assumed that (1) the total added N via applying mineral fertilizers only was in form of urea, which is the main type of applied mineral N fertilizer (Chao et al., 2011; Rice and Herman, 2012). Note that application of all other mineral fertilizers, which are also generally ammonium-based such as ammonium nitrate, ammonium sulfate or ammonium phosphate is comparatively small. Nevertheless, based on our recent studies (unpublished data), application of the other mentioned ammonium-based fertilizers may even add more acidity to the soil than urea. (2) about 58 % of the total added N to the EU croplands came from mineral fertilizers (Leip et al., 2011) and the probable contribution of organic fertilizers such as manure and crop residues were not considered in the calculations. Further, (3) we used a value of 71.43 to account for the release of 1 mol H+ for each mole of N in ureaform fertilizers. The assumption was made based on the fact that 1 mol N weighs 14 g. Therefore, 1 kg N (1000 g N) corresponds to approximately 71.43 mol H+. Last, (4) we considered a N use efficiency of approximately 60%, which is typical of European countries (Zhang et al., 2015). This means that approximately 40 % of the added N contributed to soil acidification. Note that it is assumed that the released nitrate and accompanying protons via mineralization of 60 % of the added fertilizer was instantaneously taken up by the roots and had no contribution to soil acidification. Hence, our calculations involved several assumptions related to the origin and form of the added N, as well as the efficiency of its use. These factors were considered in the conversion of N fertilizer values to mol protons, which provided a more precise measure of the impact of N on soil acidity and changes in base saturation. After converting the N fertilizer map to mol protons, we were able to estimate the number of protons added to the soils in the current year i.e. . 2023. Assuming a constant rate of fertilizer application in future, we can then calculate the number of protons that will be added to the soils in the next 50 years (Fig. 4).

In carbonate-containing soils, the addition of the protons leads to the loss of carbonates, which can be determined by equating the added H<sup>+</sup> (mol ha<sup>-1</sup> y<sup>-1</sup>) to the mol CCE loss ha<sup>-1</sup> y<sup>-1</sup>. To convert this value to mass units, we multiply by 100 (g CCE loss ha<sup>-1</sup> y<sup>-1</sup>) and 1/1000 (kg CCE loss ha<sup>-1</sup> y<sup>-1</sup>) to obtain the amount of CCE lost per unit area. It is important to note that we assumed that only about 60 % of the lost CCE contributed in the emitted CO<sub>2</sub> from carbonate-containing soils, while the other 40 % may stay as bicarbonate ions in soil solution and reach groundwater (West and McBride, 2005). To calculate the amount of CO<sub>2</sub> (mol ha<sup>-1</sup> y<sup>-1</sup>) from carbonates, we multiply the added H<sup>+</sup> (mol ha<sup>-1</sup> y<sup>-1</sup>) by 60/100 and convert to mass units by multiplying by 44 (g CO<sub>2</sub> mol<sup>-1</sup>) and 12 (g C mol<sup>-1</sup>). This calculation was performed for N fertilizer addition over 1 and 50 years. Furthermore, we accounted annual changes for the conversion of some parts of the carbonate-containing into carbonate-free soils.

In carbonate-free soils, the addition of protons leads to a reduction in base saturation (BS), which can be determined by equating the added  $H^+$  (mol ha<sup>-1</sup> y<sup>-1</sup>) to the mol positive charges, i.e. base cations lost per hectare per year. This generates a map showing the annual loss of basic cations (mol positive charge ha<sup>-1</sup> y<sup>-1</sup>). To account the given wide range of BS on the original map and considering variability in the BS, we used three maps with minimum, maximum, and mean values for each pixel of the map, and all calculations for declining BS were computed three times. We also computed the loss of BS up to 50 years with a constant rate of N fertilization. By decreasing the BS, we determined the area of soils, where the pH value will go below 5.5 in the EU croplands in the

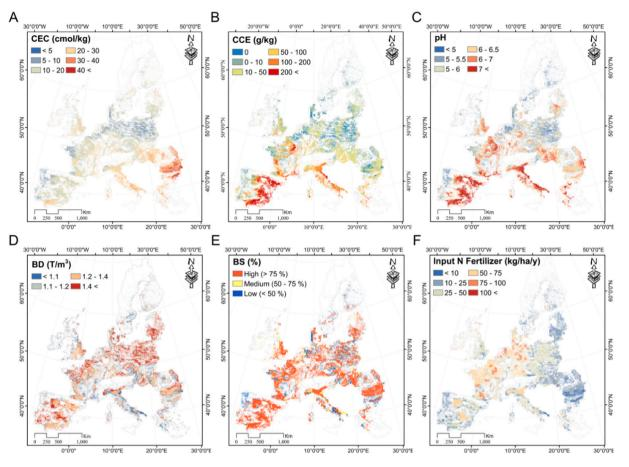


Fig. 3. Spatial distribution of parameters used in this study. (A-D) Soil properties, including cation exchange capacity (CEC), calcium carbonate equivalent (CCE), pH values, and bulk density (BD) are from the LUCAS dataset. (E) Soil base saturation (BS) map was obtained from (Panagos et al., 2012). (F) Nitrogen fertilization map is from (Potter et al., 2010).

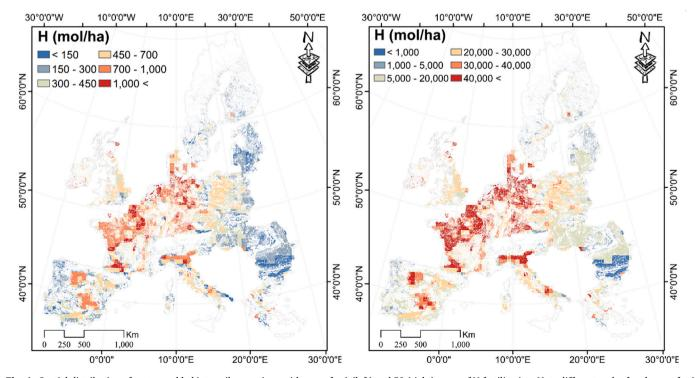


Fig. 4. Spatial distribution of protons added into soils over time, with maps for 1 (left) and 50 (right) years of N fertilization. Note different scales for classes of acid input on the maps as well as the expansion of the red area over time, which spreads throughout of the Europe.

next 50 years. We considered that soils with pH values below 5.5 and a BS smaller than 50 % are unsuitable for economic cultivation of most crops (Stahr et al., 2016).

# 2.4. Uncertainties in data generation

Various factors potentially introduce degrees of uncertainty into our results, meriting careful consideration: Firstly, our study is restricted to agricultural areas within the European Union, covering approximately 1.3 million hectares. This scope is primarily dictated by the limitations inherent in the available maps.

Secondly, spatial data input introduces several uncertainties. CEC, CCE, pH, and BD maps, though likely less uncertain due to machine learning and ground truth validation, still have inherent imperfections. The vector-based BS map, with its three-level categorization, can lose significant information compared to raster maps. Additionally, the N fertilizer map, at a 1000-m resolution, displays the highest uncertainty due to its global scale, limited ground data, and coarse resolution inadequately representing many agricultural areas.

Thirdly, there is an issue of temporal relevance as the maps utilized were created in different years. As a result, the values for nitrogen fertilization rates, applied fertilizer amounts, and soil chemical properties may not correspond precisely to the actual conditions in 2023.

Lastly, our analysis identified discrepancies in regions where carbonate-containing and carbonate-free soils intersect, especially in terms of their pH values. Contrary to expectations, some carbonatecontaining soils demonstrated lower base saturation levels than carbonate-free soils, despite an anticipated higher pH value in the former.

In conclusion, our study emphasizes significant uncertainties in spatial data analysis for EU agricultural areas, primarily due to the limitations of existing maps and varying uncertainties in CEC, CCE, pH, BD, and BS map data. Notably, the N fertilizer map, with its coarse resolution and limited data, introduces considerable uncertainty. Temporal variances and discrepancies in soil properties, especially in areas with varying soil types, further complicate the accuracy of our analysis. These challenges highlight the need for improved data collection and processing methods to enhance the reliability of agricultural assessments in the EU.

# 3. Results

Carbonate-containing (intrinsically or limed) and carbonate-free soils, respectively comprise about 93.5 % and 6.5 % of the total cropland area in the countries of the EU (Fig. 2). Note that the calculated area of carbonate-containing and carbonate-free soils were based on the LUCAS dataset, where could also include the limed soils. From whole area of carbonate-containing soils, about 26 % and 64 % have respectively carbonate contents below 1 %, and below 5 %. The EU croplands annually receive about  $6.1 \times 10^7 \mbox{ kmol } \mbox{H}^+$  due to N fertilization. If a similar fertilization trend continuous for the next 50 years, the total acidity added to the EU croplands will reach  $2.9 \times 10^9$  kmol. Hence, in carbonate-containing soils, every year  $6.1 \times 10^9$  kg CaCO<sub>3</sub> will be lost via neutralization of the added acidity, where the total loss of carbonates over the next 50 years may reach  $2.9 \times 10^{11}$  kg (Fig. 5). Correspondingly, about  $3.4 \times 10^6$  ha of EU croplands will be decalcified over the next 50 years. The greatest loss of carbonates occurs primarily in central and southern Europe, including France and Spain. Nevertheless, the areas becoming carbonate-free spread throughout much of the EU in the next 50 years (Fig. 5).

The dissolved bicarbonate ions following carbonate neutralization may not necessarily remain in soil solution or in the leachate but may release to the atmosphere as CO<sub>2</sub> (Kuzyakov et al., 2021; Li et al., 2023; Zamanian et al., 2018, 2021), directly from the field or by degassing as soon as soil drainage reaches the surface (Wallin et al., 2013). By a conservative assumption that about 40 % of bicarbonate ions (Eq. 4) may remain as dissolved ions (West and McBride, 2005), neutralization of carbonate minerals in the EU croplands because of N fertilization annually releases about 19 Tg C ( $19 \times 10^{12}$ ) to the atmosphere. This means emission of about 0.9 Pg C ( $0.9 \times 10^{15}$ ) over the next 50 years.

In carbonate-free soils, the neutralization of fertilization-induced acidity leads on average to an annual loss of about 2.1  $\times$  10<sup>7</sup> (1.6  $\times$  10<sup>7</sup>–2.7  $\times$  10<sup>7</sup>) kmol of basic cations. The loss of basic cations may amount to 7.5  $\times$  10<sup>8</sup> kmol after 50 years of fertilization. These rates of

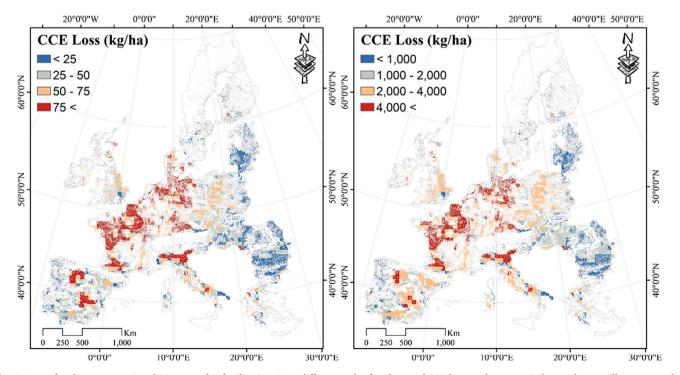


Fig. 5. Loss of carbonates over 1 and 50 years of N fertilization. Note different scales for classes of CCE loss on the maps. Carbonate losses will cause complete decalcification of the top 20 cm of about 3.4 million ha of European croplands within the next 50 years.

losses in base cations mean that about 2.6 million ha of EU croplands will get acidic, i.e. will have a base saturation below 50 % in the next 50 years. Loss of base saturation by 50 % will dictate necessity of liming or addition of other pH increasing measures to the soil (Tang et al., 2013; Zamanian and Kuzyakov, 2019). If we assume that (i) lime is the main acid neutralizing amendment, (ii) each hectare of acid soils receives at least 1 ton lime per year, and (iii) the rate of expansion in acid area is constant and about 52,000 ha  $y^{-1}$ , then annually about 6.2  $10^9$  g additional C will be released to the atmosphere from lime neutralization.

# 4. Discussion

Presence of carbonates either intrinsically or via liming in about 93 % of the EU croplands (Fig. 2), already points to the importance of carbonates for the agricultural industry. Hence, soil carbonate stocks should be seen as an asset (Groshans et al., 2018, 2019). By assuming about  $0.2 \notin (0.22 \text{ US })$  as the mean price for 1 kg of agricultural lime (i. e. CaCO<sub>3</sub>) ("EU's Calcium Carbonate Market Report,", 2022), the EU croplands face loss of annually about 1.2 milliard € (1.34 milliard US \$) in their carbonate asset. This loss will reach to about 58 milliards € (65 milliard US \$) over the next 50 years. At the same time, if we consider a CO<sub>2</sub> price of about 80 € (89 US \$) for each ton of CO<sub>2</sub> ("EU Carbon Price Tracker,", 2022), which can potentially be emitted because of  $CaCO_3$ neutralization, about 1.5 milliard € (1.7 milliard US\$) are needed for compensation of C footprint from the lost carbonates. These annual losses, both direct loss of soil carbonate stock and compensation of carbonates-related CO<sub>2</sub>, correspond to about 1.5 % of the proposed budget of the European commission for 2023, i.e. about 186 milliard € (207 US \$ milliard) ("EU budget 2023," 2022).

All these estimations however, should be seen as conservative values. Because various other sources of soil acidification in agroecosystems such as acid input by cultivation of legumes (Bolan et al., 1991; Galloway et al., 2004), or via harvesting (Alves et al., 2019; Fujii et al., 2022; Hao et al., 2020, 2022; Zeng et al., 2017) and through acid and N deposition (Galloway et al., 2004; Gao et al., 2013; Johnson et al., 2008; Yu et al., 2020) are totally ignored in these calculations. Note that harvesting alone may add comparable acidity to soils as N fertilization (Dong et al., 2022; Hao et al., 2019, 2022). If we consider addition of about 0.10 and 0.36 kmol H<sup>+</sup> for each ton of the harvested grains and straw of cereals, respectively (Wang et al., 2024) and a total cereal harvest of about 271 million tons in EU (Eurostat, 2023), harvesting of cereals would add about 2.7  $\times$   $10^7$  to 9.8  $\times$   $10^7$  kmol  $H^+$  to the EU croplands, which is comparable to the annual addition of protons (6.1  $\times$ 10<sup>7</sup> kmol H<sup>+</sup>) via N fertilization. In any case, by loss of soil carbonate stocks, all the corresponding ecosystem services such as aggregate stability, C sequestration as organic matter, resistance to erosion, organisms' activity and biodiversity will also be lost (Raza et al., 2021, 2024; Sharififar et al., 2023; Zamanian et al., 2021), which then ultimately endangers crop production and food security (Zhu et al., 2020). In consequence there will be various other, yet completely unconsidered costs upon decline in soil carbonate stocks than the estimated values and the real social costs are much higher (Rennert et al., 2022).

Organic fertilization such as manuring (Jia et al., 2022; Liu et al., 2023; Niu et al., 2023; Tian et al., 2022; Wang et al., 2014) or straw addition (Bughio et al., 2016; Jia et al., 2022; Tian et al., 2022; Wang et al., 2014) as well as treating soils with biochar (Azeem et al., 2022; Dong et al., 2019; Ghorbani et al., 2021, 2022; Shi et al., 2021; Wang et al., 2023) have been frequently proposed as a preventive strategy against soil acidification due to slow mineralization of organic N and returning base cations via decomposition. However, if the straw, to be used as green fertilizer or as feed for livestock or for pyrolysis to biochar has to be transported to a new location, this will cause loss of base cations and acidification of the soil where the straw was produced (Zamanian and Kuzyakov, 2022). Furthermore, mineralization of the added organic fertilizers (straw, manure), though with comparatively slower rates can also acidify soils because of nitrification of organic N

and release of organic acids during decomposition (Jia et al., 2022). In addition, to have a reliable and global perspective about the efficiency of organic fertilization and biochar application for alleviating soil acidification, the transportation, labor costs, N flow, and greenhouse gas emissions among the sectors should also be considered (Liu et al., 2022b).

The "enhanced weathering" and distribution of ground mafic and ultramafic silicates as fertilizer is also suggested as an effective strategy to overcome the negative consequences of acidification (Azeem et al., 2022; Beerling et al., 2020). Despite considerable acid neutralization potential and capability to replenish lost cations on exchangeable sites (Eq. 5), the rates of silicates weathering are some orders of magnitude slower than carbonates-acid reaction. Therefore, the enhanced weathering is applicable to soils which are already decalcified and acid. One may argue that enhanced weathering leads to production of carbonates in soils, where the release of base cations like  $Ca^{2+}$  ions as in Eq. 5 precipitates as CaCO<sub>3</sub> (Haque et al., 2020a, 2020b). Although, this is completely true under natural ecosystems, where carbonic acid is the main source of protons, CaCO<sub>3</sub> precipitation following silicates weathering might not necessarily happen in agroecosystems (Batool et al., 2024). In a fertilized soil, the presence of nitrate ions (Eq. 3) prevents CaCO<sub>3</sub> precipitation (Zamanian et al., 2018; Zamanian and Kuzyakov, 2022) and nitrate and calcium ions are simply leached into groundwater (Rengel, 2011; Tao et al., 2022).

Atmospheric deposition of base cations as dissolved ions in rain drops or present in dusts and aerosols can also be considered as another mechanism for replenishing of exchangeable sites (Cecchini et al., 2019; Draaijers et al., 1997a, 1997b; Mikhailova et al., 2013). The significance of atmospheric deposition is however, highly dependent on climatic conditions, distance to a source area like the Sahara desert and the land use type (Draaijers et al., 1997b; Goddard et al., 2007). For example, the potential of acid neutralization decreases from about 50 % in southern parts of Europe to about 25 % in central and northwestern Europe (Draaijers et al., 1997a). Regionally, as in central Italy, atmospheric deposition may annually add about 1.11 g  $Ca^{2+}m^{-2}$  and about 0.08 to 0.42 g  $K^+$  m<sup>-2</sup> to the soils, which can considerably replenish the lost cations and inactivate the acidification process in natural forest ecosystems (Cecchini et al., 2019). Nevertheless, in European agroecosystems, which on average annually receive about 0.45 kmol H<sup>+</sup> ha<sup>-1</sup>, atmospheric deposition, even at rates reported for regional hot spots such as Italy or eastern Europe should be considered insignificant in neutralization of fertilization-induced acidity.

Irrigation by using groundwater is a common management in carbonate-rich soils (Alexandratos and Bruinsma, 2012; de Soto et al., 2017, 2022), where dissolved calcium and bicarbonate ions may precipitate as pedogenic carbonates (de Soto et al., 2017; Entry et al., 2004; Ortiz et al., 2022). The amount of precipitated carbonates highly depends on concentrations of dissolved calcium and bicarbonate ions (Hannam et al., 2016), soil fertility (Bughio et al., 2016) as well as the aridity index (Tao et al., 2022). Therefore, contradictory results have been reported on the effects of irrigation on the carbonate content of soils (Sanderman, 2012; Wu et al., 2009). Generally, increasing soil carbonates content because of irrigation can be significant, where leaching is limited i.e. less than 30 % of the applied water (Naorem et al., 2022) and in arid areas with an aridity index smaller than 0.2 (Tao et al., 2022). The distribution of such arid areas in EU is negligible (Estrela et al., 1996). In addition, the area of irrigated soils in EU comprises about 6 % of the total croplands area (Eurostat, 2024). Hence, increasing soil carbonates content due to irrigation, if any, especially in the first 20 cm of the EU croplands should be insignificant. Besides this, it should be considered that the use of groundwater can lead to massive CO<sub>2</sub> release to the atmosphere through degassing (Hannam et al., 2016; Huo et al., 2022; Rajan et al., 2020), which is questioning the suitability of irrigation as a measure to sequester C in the form of soil carbonates.

After all, soil acidification is a natural process, which cannot be totally stopped. Furthermore, agricultural production still highly depends on N fertilizers (Einarsson et al., 2021) and most probably the fertilization demand will increase along with the world population (Tian et al., 2021). Therefore, probably the best strategy to slow down soil acidification is increasing the N use efficiency (Hua et al., 2020; Zhang et al., 2021a; Zhu et al., 2023) and keeping the protons input to the agroecosystems ideally in a comparable range as in natural ecosystems. In this regard, excessive fertilization should be avoided and nutrient use efficiency should be increased through best management practices and enhanced efficiency fertilizers (Herrera et al., 2016; Raza et al., 2019; Shao et al., 2022). Replacing the ammonium bearing fertilizers with nitrate fertilizers could also be an option. Decreasing just 5 % in the annual application rate of N fertilizers will prevent decalcification of about 150,000 ha of EU croplands in the next 50 years (annually about 3900 ha). The use of detoxified municipal wastes (de Soto et al., 2022, 2023) as fertilizers along with addition of manure and straw to the soil should be promoted (Chen et al., 2020; Niu et al., 2023; Tian et al., 2022). Planting deep-rooted crops (Chen and Liao, 2017; Yu et al., 2015; Zamanian and Kuzyakov, 2022) and activating oxalotrophic microorganisms (Guan et al., 2022) to assimilate the excess of nitrate in soil solution from various depths, and managing soil water content to avoid N losses by leaching (Gentsch et al., 2022; Hess et al., 2020; Xu et al., 2020) can be most promising approaches to control soil acidification. Moreover, considering irreversible changes that decalcification and subsequent acidification cause for microorganisms (Ma et al., 2018; Ste-Marie and Paré, 1999; Zamanian and Kuzyakov, 2022), clay minerals (Matocha et al., 2016; Oort et al., 2022), and their functions, liming, as it is traditionally done in some parts of Europe like Germany is suggested to be applied before that soil carbonate stock reaches a critical threshold (Li et al., 2023) or lost completely.

#### 5. Conclusions

This study quantifies proton addition to the European agricultural soils and subsequent effects of acidification on losses of carbonates and base cations by utilizing the comprehensive and high-resolution dataset of LUCAS. Annual addition of about  $6.1\times 10^7~\text{kmol}~\text{H}^+$  leads to loss of ca.  $6.1 \times 10^9$  kg CaCO<sub>3</sub> from European agricultural soils, and development of about 3.4 million hectares of carbonate-free cropland area over the next 50 years. Considering the actual price for CaCO<sub>3</sub> in the European market, direct loss of soil carbonate stocks and compensation of carbonates-related CO<sub>2</sub> correspond to about 1.5 % of the proposed budget of the European commission for 2023. In addition, carbonate losses at such a large continental scale, which were previously presumed to be very stable, has serious consequences on food production, soilplant-water interactions, and environmental sustainability. As a result, the real social and environmental costs of CaCO3 losses are much higher than this estimation. Therefore, devising policies on monitoring soil carbonate stocks, especially for soils with low or trace carbonate contents, and adopting best management practices that have less acidification potential can save soil deterioration from acidification.

# Funding

This work was supported by German Research Foundation [grant number: DFG, ZA 1068/4]; Ministry of Science and Culture of Lower-Saxony, Germany [grant number: 15-76251-2—Stay-8/22-5947/2022]; National Natural Science Foundation of China [42150410386] and RUDN University [Strategic Academic Leadership Program].

# CRediT authorship contribution statement

Kazem Zamanian: Writing – review & editing, Writing – original draft, Validation, Supervision, Funding acquisition, Formal analysis, Data curation, Conceptualization. Ruhollah Taghizadeh-Mehrjardi: Writing – review & editing, Visualization, Formal analysis, Data curation. Jingjing Tao: Writing – review & editing, Formal analysis. Lichao Fan: Writing – review & editing, Formal analysis, Data curation. Sajjad Raza: Writing – review & editing, Funding acquisition, Formal analysis. Georg Guggenberger: Writing – review & editing, Validation, Formal analysis. Yakov Kuzyakov: Writing – review & editing, Validation, Supervision, Funding acquisition, Formal analysis.

## Declaration of competing interest

The authors declare that they have no known competing financial interests or personal relationships that could have appeared to influence the work reported in this paper.

# Data availability

Data will be made available on request.

# Acknowledgement

KZ would like to thank German Research Foundation (DFG, ZA 1068/4) and Ministry of Science and Culture of Lower-Saxony, Germany (15-76251-2—Stay-8/22-5947/2022) for their support. SR appreciates funding support from National Natural Science Foundation of China (42150410386). YK thanks for the support from the RUDN University Strategic Academic Leadership Program.

### References

- Alexandratos, N., Bruinsma, J., 2012. World agriculture towards 2030/2050: the 2012 revision, ESA Working Papers 12–03. https://doi.org/10.22004/ag.econ.288998.
- Alves, L.A., de O Denardin, L.G., Martins, A.P., Anghinoni, I., de F Carvalho, P.C., Tiecher, T., 2019. Soil acidification and P, K, ca and mg budget as affected by sheep grazing and crop rotation in a long-term integrated crop-livestock system in southern Brazil. Geoderma 351, 197–208. https://doi.org/10.1016/j.geoderma.2019.04.036.
- Azeem, M., Raza, S., Li, G., Smith, P., Zhu, Y.-G., 2022. Soil inorganic carbon sequestration through alkalinity regeneration using biologically induced weathering of rock powder and biochar. Soil Ecol. Lett. 4, 293–306. https://doi.org/10.1007/ s42832-022-0136-4.
- Ballabio, C., Panagos, P., Monatanarella, L., 2016. Mapping topsoil physical properties at European scale using the LUCAS database. Geoderma 261, 110–123. https://doi. org/10.1016/j.geoderma.2015.07.006.
- Ballabio, C., Lugato, E., Fernández-Ugalde, O., Orgiazzi, A., Jones, A., Borrelli, P., Montanarella, L., Panagos, P., 2019. Mapping LUCAS topsoil chemical properties at European scale using Gaussian process regression. Geoderma 355, 113912. https:// doi.org/10.1016/j.geoderma.2019.113912.
- Batool, M., Cihacek, L.J., Alghamdi, R.S., 2024. Soil inorganic carbon formation and the sequestration of secondary carbonates in global carbon pools: a review. Soil Syst. 8, 15. https://doi.org/10.3390/soilsystems8010015.
- Beerling, D.J., Kantzas, E.P., Lomas, M.R., Wade, P., Eufrasio, R.M., Renforth, P., Sarkar, B., Andrews, M.G., James, R.H., Pearce, C.R., Mercure, J.-F., Pollitt, H., Holden, P.B., Edwards, N.R., Khanna, M., Koh, L., Quegan, S., Pidgeon, N.F., Janssens, I.A., Hansen, J., Banwart, S.A., 2020. Potential for large-scale CO 2 removal via enhanced rock weathering with croplands. Nature 583, 242–248. https://doi.org/10.1038/s41586-020-2448-9.
- Blake, L., Goulding, K.W.T., Mott, C.J.B., Johnston, A.E., 1999. Changes in soil chemistry accompanying acidification over more than 100 years under woodland and grass at Rothamsted Experimental Station, UK. Eur. J. Soil Sci. 50, 401–412. https://doi.org/ 10.1046/j.1365-2389.1999.00253.x.
- Bolan, N.S., Hedley, M.J., White, R.E., 1991. Processes of soil acidification during nitrogen cycling with emphasis on legume based pastures. Plant Soil 134, 53–63. https://doi.org/10.1007/BF00010717.
- Bowman, W.D., Cleveland, C.C., Halada, L., Hreško, J., Baron, J.S., 2008. Negative impact of nitrogen deposition on soil buffering capacity. Nat. Geosci. 1, 767–770. https://doi.org/10.1038/ngeo339.
- Bughio, M.A., Wang, P., Meng, F., Qing, C., Kuzyakov, Y., Wang, X., Junejo, S.A., 2016. Neoformation of pedogenic carbonates by irrigation and fertilization and their contribution to carbon sequestration in soil. Geoderma 262, 12–19. https://doi.org/ 10.1016/j.geoderma.2015.08.003.
- Büttner, G., 2014. CORINE land cover and land cover change products. In: Manakos, I., Braun, M. (Eds.), Land Use and Land Cover Mapping in Europe: Practices & Trends, Remote Sensing and Digital Image Processing. Springer, Netherlands, Dordrecht, pp. 55–74. https://doi.org/10.1007/978-94-007-7969-3 5.
- Cecchini, G., Andreetta, A., Marchetto, A., Carnicelli, S., 2019. Atmospheric deposition control of soil acidification in Central Italy. CATENA 182, 104102. https://doi.org/ 10.1016/j.catena.2019.104102.
- Chao, S., Changli, L., Junkun, W., Yun, Z., Hongbing, H., 2011. Impact of the addition of a compound fertilizer on the dissolution of carbonate rock tablets: a column experiment. Appl. Geochem., Ninth International Symposium on the Geochemistry

#### K. Zamanian et al.

of the Earth's Surface GES-9) 26, Supplement, S170–S173. https://doi.org/10.1016/ j.apgeochem.2011.03.095.

Chen, L., Liao, H., 2017. Engineering crop nutrient efficiency for sustainable agriculture. J. Integr. Plant Biol. 59, 710–735. https://doi.org/10.1111/jipb.12559.

Chen, S., Zhang, X., Shao, L., Sun, H., Niu, J., Liu, X., 2020. Effects of straw and manure management on soil and crop performance in North China plain. CATENA 187, 104359. https://doi.org/10.1016/j.catena.2019.104359.

Custos, J.-M., Moyne, C., Sterckeman, T., 2020. How root nutrient uptake affects rhizosphere pH: a modelling study. Geoderma 369, 114314. https://doi.org/ 10.1016/j.geoderma.2020.114314.

Dai, Z., Zhang, X., Tang, C., Muhammad, N., Wu, J., Brookes, P.C., Xu, J., 2017. Potential role of biochars in decreasing soil acidification - a critical review. Sci. Total Environ. 581–582, 601–611. https://doi.org/10.1016/j.scitotenv.2016.12.169.

Dal Molin, S.J., Ernani, P.R., Gerber, J.M., 2020. Soil acidification and nitrogen release following application of nitrogen fertilizers. Commun. Soil Sci. Plant Anal. 51, 2551–2558. https://doi.org/10.1080/00103624.2020.1845347.

De Vries, W., Breeuwsma, A., 1987. The relation between soil acidification and element cycling. Water Air Soil Pollut. 35, 293–310. https://doi.org/10.1007/BF00290937.

Dong, X., Singh, B.P., Li, G., Lin, Q., Zhao, X., 2019. Biochar increased field soil inorganic carbon content five years after application. Soil Tillage Res. 186, 36–41. https://doi. org/10.1016/j.still.2018.09.013.

Dong, Y., Yang, J.-L., Zhao, X.-R., Yang, S.-H., Mulder, J., Dörsch, P., Peng, X.-H., Zhang, G.-L., 2022. Soil acidification and loss of base cations in a subtropical agricultural watershed. Sci. Total Environ. 827, 154338 https://doi.org/10.1016/j. scitoteny.2022.154338.

Draaijers, G.P.J., VanLeeuwen, E.P., DeJong, P.G.H., Erisman, J.W., 1997a. Base-cation deposition in Europe .2. Acid neutralization capacity and contribution to forest nutrition. Atmos. Environ. 31, 4159–4168. https://doi.org/10.1016/S1352-2310 (97)00253-7.

Draaijers, G.P.J., VanLeeuwen, E.P., DeJong, P.G.H., Erisman, J.W., 1997b. Base cation deposition in Europe .1. Model description, results and uncertainties. Atmos. Environ. 31, 4139–4157. https://doi.org/10.1016/S1352-2310(97)00254-9.

van Egmond, K., Bresser, T., Bouwman, L., 2002. The European nitrogen case. AMBIO J. Hum. Environ. 31, 72–78. https://doi.org/10.1579/0044-7447-31.2.72.

Einarsson, R., Sanz-Cobena, A., Aguilera, E., Billen, G., Garnier, J., van Grinsven, H.J.M., Lassaletta, L., 2021. Crop production and nitrogen use in European cropland and grassland 1961–2019. Sci. Data 8, 288. https://doi.org/10.1038/s41597-021-01061-z.

Entry, J.A., Sojka, R.E., Shewmaker, G.E., 2004. Irrigation increases inorganic carbon in agricultural soils. Environ. Manag. 33, S309–S317. https://doi.org/10.1007/ s00267-003-9140-3.

Estrela, T., Marcuello, C., Iglesias, A., 1996. Water Resources Problems in Southern Europe — European Environment Agency. EEA, Copenhagen, Denmark.

EU budget for, 2023. WWW Document, 2022. URL. https://www.consilium.europa. eu/en/european-council/. accessed 2.3.23.

EU Carbon Price Tracker, 2022. WWW Document. Ember. URL. https://ember-climate.or g/data/data-tools/carbon-price-viewer/. accessed 2.3.23.

Eurostat, 2023. Sharp decline in cereal production in 2022 - Eurostat [WWW Document]. URL https://ec.europa.eu/eurostat/de/web/products-eurostat-news/w/ddn-202 31108-2 (accessed 2.27.24).

Eurostat, 2024. Agri-environmental indicator - irrigation [WWW Document]. URL. https: //ec.europa.eu/eurostat/statistics-explained/index.php?title=Agri-environmenta l\_indicator\_\_irrigation. accessed 1.26.24.

EU''s Calcium Carbonate Market Report, 2022. Prices, Size, Forecast, and Companies [WWW Document], 2022. URL. https://www.indexbox.io/store/eu-calcium-c arbonate-market-analysis-forecast-size-trends-and-insights/. accessed 2.3.23.

Fageria, N.K., Santos, A.B., Barbosa Filho, M.P., Guimarães, C.M., 2008. Iron toxicity in lowland Rice. J. Plant Nutr. 31, 1676–1697. https://doi.org/10.1080/ 01904160802244902.

Fang, Q., Lu, A., Hong, H., Kuzyakov, Y., Algeo, T.J., Zhao, L., Olshansky, Y., Moravec, B., Barrientes, D.M., Chorover, J., 2023. Mineral weathering is linked to microbial priming in the critical zone. Nat. Commun. 14, 345. https://doi.org/ 10.1038/s41467-022-35671-x.

FAO, 2022. FAOSTAT Statistical Database [Rome]. https://www.fao.org/faostat/en/#h ome.

Fernández-Ugalde, O., Virto, I., Barré, P., Gartzia-Bengoetxea, N., Enrique, A., Imaz, M. J., Bescansa, P., 2011. Effect of carbonates on the hierarchical model of aggregation in calcareous semi-arid Mediterranean soils. Geoderma 164, 203–214. https://doi. org/10.1016/j.geoderma.2011.06.008.

Fujii, K., Funakawa, S., Kosaki, T., 2022. Effects of forest management on soil acidification in cedar plantation. Geoderma 424, 115967. https://doi.org/10.1016/ j.geoderma.2022.115967.

Galloway, J.N., Dentener, F.J., Capone, D.G., Boyer, E.W., Howarth, R.W., Seitzinger, S. P., Asner, G.P., Cleveland, C.C., Green, P.A., Holland, E.A., Karl, D.M., Michaels, A. F., Porter, J.H., Townsend, A.R., Vöosmarty, C.J., 2004. Nitrogen cycles: past, present, and future. Biogeochemistry 70, 153–226. https://doi.org/10.1007/ s10533-004-0370-0.

Gao, W., Cheng, S., Fang, H., Chen, Y., Yu, G., Zhou, M., Zhang, P., Xu, M., 2013. Effects of simulated atmospheric nitrogen deposition on inorganic nitrogen content and acidification in a cold-temperate coniferous forest soil. Acta Ecol. Sin. 33, 114–121. https://doi.org/10.1016/j.chnaes.2013.01.008.

Gentsch, N., Heuermann, D., Boy, J., Schierding, S., von Wirén, N., Schweneker, D., Feuerstein, U., Kümmerer, R., Bauer, B., Guggenberger, G., 2022. Soil nitrogen and water management by winter-killed catch crops. SOIL 8, 269–281. https://doi.org/ 10.5194/soil-8-269-2022. Ghorbani, M., Amirahmadi, E., Zamanian, K., 2021. In-situ biochar production associated with paddies: direct involvement of farmers in greenhouse gases reduction policies besides increasing nutrients availability and rice production. Land Degrad. Dev. 32, 3893–3904. https://doi.org/10.1002/ldr.4006.

Ghorbani, M., Konvalina, P., Walkiewicz, A., Neugschwandtner, R.W., Kopecký, M., Zamanian, K., Chen, W.-H., Bucur, D., 2022. Feasibility of biochar derived from sewage sludge to promote sustainable agriculture and mitigate GHG emissions—a review. Int. J. Environ. Res. Public Health 19, 12983. https://doi.org/10.3390/ ijerph191912983.

Goddard, M.A., Mikhailova, E.A., Christopher, J.P., Schlautman, M.A., 2007. Atmospheric Mg2+ wet deposition within the continental United States and implications for soil inorganic carbon sequestration. Tellus Ser. B Chem. Phys. Meteorol. 59, 50–56. https://doi.org/10.1111/j.1600-0889.2006.00228.x.

Goulding, K.W.T., 2016. Soil acidification and the importance of liming agricultural soils with particular reference to the United Kingdom. Soil Use Manag. 32, 390–399. https://doi.org/10.1111/sum.12270.

Groshans, G.R., Mikhailova, E.A., Post, C.J., Schlautman, M.A., 2018. Accounting for soil inorganic carbon in the ecosystem services framework for United Nations sustainable development goals. Geoderma 324, 37–46. https://doi.org/10.1016/j. geoderma.2018.02.009.

Groshans, G.R., Mikhailova, E.A., Post, C.J., Schlautman, M.A., Zhang, L., 2019. Determining the value of soil inorganic carbon stocks in the contiguous United States based on the avoided social cost of carbon emissions. Resources 8, 119. https://doi. org/10.3390/resources8030119.

Guan, P., Wang, R., Nkoh, J.N., Shi, R., Pan, X., Li, J., Xu, R., 2022. Enriching organic carbon bioavailability can mitigate soil acidification induced by nitrogen fertilization in croplands through microbial nitrogen immobilization. Soil Sci. Soc. Am. J. 86, 579–592. https://doi.org/10.1002/sai2.20400.

Guo, J.H., Liu, X.J., Zhang, Y., Shen, J.L., Han, W.X., Zhang, W.F., Christie, P., Goulding, K.W.T., Vitousek, P.M., Zhang, F.S., 2010. Significant acidification in major Chinese croplands. Science 327, 1008–1010. https://doi.org/10.1126/ science.1182570.

- Haling, R.E., Simpson, R.J., Culvenor, R.A., Lambers, H., Richardson, A.E., 2011. Effect of soil acidity, soil strength and macropores on root growth and morphology of perennial grass species differing in acid-soil resistance. Plant Cell Environ. 34, 444–456. https://doi.org/10.1111/j.1365-3040.2010.02254.x.
- Hannam, K.D., Kehila, D., Millard, P., Midwood, A.J., Neilsen, D., Neilsen, G.H., Forge, T. A., Nichol, C., Jones, M.D., 2016. Bicarbonates in irrigation water contribute to carbonate formation and CO2 production in orchard soils under drip irrigation. Geoderma 266, 120–126. https://doi.org/10.1016/j.geoderma.2015.12.015.
- Hao, T., Zhu, Q., Zeng, M., Shen, J., Shi, X., Liu, X., Zhang, F., de Vries, W., 2019. Quantification of the contribution of nitrogen fertilization and crop harvesting to soil acidification in a wheat-maize double cropping system. Plant Soil 434, 167–184. https://doi.org/10.1007/s11104-018-3760-0.
- Hao, T., Zhu, Q., Zeng, M., Shen, J., Shi, X., Liu, X., Zhang, F., de Vries, W., 2020. Impacts of nitrogen fertilizer type and application rate on soil acidification rate under a wheat-maize double cropping system. J. Environ. Manag. 270, 110888 https://doi. org/10.1016/j.jenvman.2020.110888.
- Hao, T., Liu, X., Zhu, Q., Zeng, M., Chen, X., Yang, L., Shen, J., Shi, X., Zhang, F., de Vries, W., 2022. Quantifying drivers of soil acidification in three Chinese cropping systems. Soil Tillage Res. 215, 105230 https://doi.org/10.1016/j.still.2021.105230.

Haque, F., Santos, R.M., Chiang, Y.W., 2020a. CO2 sequestration by wollastoniteamended agricultural soils – An Ontario field study. Int. J. Greenh. Gas Control 97, 103017. https://doi.org/10.1016/j.ijggc.2020.103017.

Haque, F., Santos, R.M., Chiang, Y.W., 2020b. Optimizing inorganic Carbon sequestration and crop yield with Wollastonite soil amendment in a microplot study. Front. Plant Sci. 11, 1012. https://doi.org/10.3389/fpls.2020.01012.

Haynes, R.J., Swift, R.S., 1986. Effects of soil acidification and subsequent leaching on levels of extractable nutrients in a soil. Plant Soil 95, 327–336. https://doi.org/ 10.1007/BF02374613.

Herrera, J.M., Rubio, G., Haner, L.L., Delgado, J.A., Lucho-Constantino, C.A., Islas-Valdez, S., Pellet, D., 2016. Emerging and established technologies to increase nitrogen use efficiency of cereals. Agron.-Basel 6, 25. https://doi.org/10.3390/ agronomy6020025.

Hess, L.J.T., Hinckley, E.-L.S., Robertson, G.P., Matson, P.A., 2020. Rainfall intensification increases nitrate leaching from tilled but not no-till cropping systems in the U.S. Midwest. Agric. Ecosyst. Environ. 290, 106747 https://doi.org/10.1016/ j.agee.2019.106747.

Hua, W., Luo, P., An, N., Cai, F., Zhang, S., Chen, K., Yang, J., Han, X., 2020. Manure application increased crop yields by promoting nitrogen use efficiency in the soils of 40-year soybean-maize rotation. Sci. Rep. 10, 14882. https://doi.org/10.1038/ s41598-020-71932-9.

Huo, P., Li, H., Huang, X., Ma, X., Liu, L., Ji, W., Liu, Y., Gao, P., 2022. Dissolved greenhouse gas emissions from agricultural groundwater irrigation in the Guanzhong Basin of China. Environ. Pollut. 309, 119714 https://doi.org/10.1016/j. envpol.2022.119714.

Jia, S., Yuan, D., Li, W., He, W., Raza, S., Kuzyakov, Y., Zamanian, K., Zhao, X., 2022. Soil chemical properties depending on fertilization and Management in China: a Metaanalysis. Agronomy 12, 2501. https://doi.org/10.3390/agronomy12102501.

Johnson, A.H., Moyer, A., Bedison, J.E., Richter, S.L., Willig, S.A., 2008. Seven decades of calcium depletion in organic horizons of Adirondack Forest soils. Soil Sci. Soc. Am. J. 72, 1824–1830. https://doi.org/10.2136/sssaj2006.0407.

Kemmitt, S.J., Wright, D., Goulding, K.W.T., Jones, D.L., 2006. pH regulation of carbon and nitrogen dynamics in two agricultural soils. Soil Biol. Biochem. 38, 898–911. https://doi.org/10.1016/j.soilbio.2005.08.006.

#### K. Zamanian et al.

- Kuzyakov, Y., Kuzyakova, I., Raza, S., Zhou, J., Zamanian, K., 2021. Letter-to-the-editor: does acidification really increase soil carbon in croplands? How statistical analyses of large datasets might mislead the conclusions. Geoderma 384, 114806. https://doi. org/10.1016/j.geoderma.2020.114806.
- Lauber, C.L., Hamady, M., Knight, R., Fierer, N., 2009. Pyrosequencing-based assessment of soil pH as a predictor of soil bacterial community structure at the continental scale. Appl. Environ. Microbiol. 75, 5111–5120. https://doi.org/10.1128/ AEM.00335-09.
- Leip, A., Achermann, B., Billen, G., Bleeker, A., Bouwman, A.F., de Vries, W., Dragosits, U., Döring, U., Fernall, D., Geupel, M., Herolstab, J., Johnes, P., Le Gall, A. C., Monni, S., Nevečeřal, R., Orlandini, L., Prud'homme, M., Reuter, H.I., Simpson, D., Seufert, G., Spranger, T., Sutton, M.A., van Aardenne, J., Voß, M., Winiwarter, W., 2011. Integrating nitrogen fluxes at the European scale. In: Bleeker, A., Grizzetti, B., Howard, C.M., Billen, G., van Grinsven, H., Erisman, J.W., Sutton, M.A., Grennfelt, P. (Eds.), The European Nitrogen Assessment: Sources. Effects and Policy Perspectives. Cambridge University Press, Cambridge, pp. 345–376. https://doi.org/10.1017/CB09780511976988.019.
- Li, A., Li, C., Zhang, Y., Deng, Q., Fang, H., Zhao, B., Ran, M., Song, L., Xue, J., Tao, Q., Huang, R., Li, Y., Zhou, W., Wang, J., Wilson, J.P., Li, Q., 2023. The driving factors and buffering mechanism regulating cropland soil acidification across the Sichuan Basin of China. CATENA 220, 106688. https://doi.org/10.1016/j. catena.2022.106688.
- Li, Y., Sun, J., Tian, D., Wang, J., Ha, D., Qu, Y., Jing, G., Niu, S., 2018. Soil acid cations induced reduction in soil respiration under nitrogen enrichment and soil acidification. Sci. Total Environ. 615, 1535–1546. https://doi.org/10.1016/j. scitotenv.2017.09.131.
- Liu, E., Zhou, J., Yang, X., Jin, T., Zhao, B., Li, L., Wen, Y., Soldatova, E., Zamanian, K., Gopalakrishnan, S., Mei, X., Kuzyakov, Y., 2023. Long-term organic fertilizerinduced carbonate neoformation increases carbon sequestration in soil. Environ. Chem. Lett. https://doi.org/10.1007/s10311-023-01568-4.
- Liu, J., Li, Y., Zheng, Y., Tong, S., Zhang, Xuechen, Zhao, Y., Zheng, W., Zhai, B., Wang, Z., Zhang, Xucheng, Li, Z., Zamanian, K., 2022a. The spatial and temporal distribution of nitrogen flow in the agricultural system and green development assessment of the Yellow River Basin. Agric. Water Manag. 263, 107425 https://doi. org/10.1016/j.agwat.2021.107425.
- Liu, K., Liu, Z., Zhou, N., Shi, X., Lock, T.R., Kallenbach, R.L., Yuan, Z., 2022b. Predicted increased P relative to N growth limitation of dry grasslands under soil acidification and alkalinization is ameliorated by increased precipitation. Soil Biol. Biochem. 173, 108812 https://doi.org/10.1016/j.soilbio.2022.108812.
- Lucas, R.W., Klaminder, J., Futter, M.N., Bishop, K.H., Egnell, G., Laudon, H., Högberg, P., 2011. A meta-analysis of the effects of nitrogen additions on base cations: implications for plants, soils, and streams. For. Ecol. Manag., Environmental Stress and Forest Ecosystems: Case studies from Estonia 262, 95–104. https://doi. org/10.1016/j.foreco.2011.03.018.
- Ma, B., Lv, X., Cai, Y., Chang, S.X., Dyck, M.F., 2018. Liming does not counteract the influence of long-term fertilization on soil bacterial community structure and its cooccurrence pattern. Soil Biol. Biochem. 123, 45–53. https://doi.org/10.1016/j. soilbio.2018.05.003.
- Matocha, C.J., Grove, J.H., Karathanasis, T.D., Vandiviere, M., 2016. Changes in soil mineralogy due to nitrogen fertilization in an agroecosystem. Geoderma 263, 176–184. https://doi.org/10.1016/j.geoderma.2015.09.002.
- Matzner, E., Murach, D., Fortmann, H., 1986. Soil acidity and its relationship to root growth in declining forest stands in Germany. Water Air Soil Pollut. 31, 273–282. https://doi.org/10.1007/BF00630843.
- Mikhailova, E.A., Goddard, M.A., Post, C.J., Schlautman, M.A., Galbraith, J.M., 2013. Potential contribution of combined atmospheric Ca2+ and Mg2+ wet deposition within the continental U.S. to soil inorganic Carbon sequestration. Pedosphere 23, 808–814. https://doi.org/10.1016/S1002-0160(13)60072-7.
- Naorem, A., Jayaraman, S., Dalal, R.C., Patra, A., Rao, C.S., Lal, R., 2022. Soil inorganic Carbon as a potential sink in Carbon storage in dryland soils—a review. Agriculture 12, 1256. https://doi.org/10.3390/agriculture12081256.Niu, X., Yu, Y., Dong, J., Ma, Y., Wang, L., Dai, W., Luan, Y., 2023. Study of the effects of
- Niu, X., Yu, Y., Dong, J., Ma, Y., Wang, L., Dai, W., Luan, Y., 2023. Study of the effects of different agronomic practices on inorganic carbon in the plough layer of dryland Field: a meta-analysis. Agron.-Basel 13, 736. https://doi.org/10.3390/ agronomy13030736.
- Oort, F., Paradelo, R., Baize, D., Chenu, C., Delarue, G., Guerin, A., Proix, N., 2022. Can long-term fertilization accelerate pedogenesis? Depicting soil processes boosted by annual NPK-inputs since 1928 on bare loess Luvisol (INRAE-Versailles). Geoderma 416, 115808. https://doi.org/10.1016/j.geoderma.2022.115808.
- Orgiazzi, A., Ballabio, C., Panagos, P., Jones, A., Fernández-Ugalde, O., 2018. LUCAS soil, the largest expandable soil dataset for Europe: a review. Eur. J. Soil Sci. 69, 140–153. https://doi.org/10.1111/ejss.12499.
- Ortiz, A.C., Jin, L., Ogrinc, N., Kaye, J., Krajnc, B., Ma, L., 2022. Dryland irrigation increases accumulation rates of pedogenic carbonate and releases soil abiotic CO<sub>2</sub>. Sci. Rep. 12, 464. https://doi.org/10.1038/s41598-021-04226-3.
- Pabian, S.E., Brittingham, M.C., 2012. Soil calcium and Forest birds: indirect links between nutrient availability and community composition. Ecosystems 15, 748–760. https://doi.org/10.1007/s10021-012-9543-1.
- Pan, X., Baquy, M.A.-A., Guan, P., Yan, J., Wang, R., Xu, R., Xie, L., 2020. Effect of soil acidification on the growth and nitrogen use efficiency of maize in Ultisols. J. Soils Sediments 20, 1435–1445. https://doi.org/10.1007/s11368-019-02515-z.
- Panagos, P., Van Liedekerke, M., Jones, A., Montanarella, L., 2012. European soil data Centre: response to European policy support and public data requirements. Land Use Policy 29, 329–338. https://doi.org/10.1016/j.landusepol.2011.07.003.

- Potter, P., Ramankutty, N., Bennett, E.M., Donner, S.D., 2010. Characterizing the spatial patterns of global fertilizer application and manure production. Earth Interact. 14, 1–22. https://doi.org/10.1175/2009EI288.1.
- Rajan, A., Ghosh, K., Shah, A., 2020. Carbon footprint of India's groundwater irrigation. Carbon Manag. 11, 265–280. https://doi.org/10.1080/17583004.2020.1750265.
- Raza, S., Chen, Z., Ahmed, M., Afzal, M.R., Aziz, T., Zhou, J., 2019. Dicyandiamide application improved nitrogen use efficiency and decreased nitrogen losses in wheatmaize crop rotation in loess plateau. Arch. Agron. Soil Sci. 65, 450–464. https://doi. org/10.1080/03650340.2018.1506584.
- Raza, S., Miao, N., Wang, P., Ju, X., Chen, Z., Zhou, J., Kuzyakov, Y., 2020. Dramatic loss of inorganic carbon by nitrogen-induced soil acidification in Chinese croplands. Glob. Chang. Biol. 26, 3738–3751. https://doi.org/10.1111/gcb.15101.
- Raza, S., Zamanian, K., Ullah, S., Kuzyakov, Y., Virto, I., Zhou, J., 2021. Inorganic carbon losses by soil acidification jeopardize global efforts on carbon sequestration and climate change mitigation. J. Clean. Prod. 315, 128036.
- Raza, S., Irshad, A., Margenot, A., Zamanian, K., Li, N., Ullah, S., Mehmood, K., Khan, M. A., Siddique, N., Zhou, J., Mooney, S.J., Kurganova, I., Zhao, X., Kuzyakov, Y., 2024. Inorganic carbon is overlooked in global soil carbon research: a bibliometric analysis. Geoderma 443, 116831. https://doi.org/10.1016/j. geoderma.2024.116831.
- Rengel, Z., 2011. Soil pH, soil health and climate change. In: Singh, B.P., Cowie, A.L., Chan, K.Y. (Eds.), Soil Health and Climate Change, Soil Biology. Springer, Berlin, Heidelberg, pp. 69–85. https://doi.org/10.1007/978-3-642-20256-8 4.
- Rennert, K., Errickson, F., Prest, B.C., Rennels, L., Newell, R.G., Pizer, W., Kingdon, C., Wingenroth, J., Cooke, R., Parthum, B., Smith, D., Cromar, K., Diaz, D., Moore, F.C., Müller, U.K., Plevin, R.J., Raftery, A.E., Ševčíková, H., Sheets, H., Stock, J.H., Tan, T., Watson, M., Wong, T.E., Anthoff, D., 2022. Comprehensive evidence implies a higher social cost of CO2. Nature 610, 687–692. https://doi.org/10.1038/s41586-022-05224-9.
- Rice, K.C., Herman, J.S., 2012. Acidification of earth: An assessment across mechanisms and scales. Appl. Geochem. 27, 1–14. https://doi.org/10.1016/j. apgeochem.2011.09.001.
- Rowley, M.C., Grand, S., Verrecchia, E.P., 2018. Calcium-mediated stabilisation of soil organic carbon. Biogeochemistry 137, 27–49. https://doi.org/10.1007/s10533-017-0410-1.
- Rowley, M.C., Grand, S., Adatte, T., Verrecchia, E.P., 2020. A cascading influence of calcium carbonate on the biogeochemistry and pedogenic trajectories of subalpine soils, Switzerland. Geoderma 361, 114065. https://doi.org/10.1016/j. geoderma.2019.114065.
- Safar, F., Whalen, J.K., 2023. Mechanical stability of newly-formed soil macroaggregates influenced by calcium concentration and the calcium counter-anion. Geoderma 430, 116333. https://doi.org/10.1016/j.geoderma.2023.116333.
- Sanderman, J., 2012. Can management induced changes in the carbonate system drive soil carbon sequestration? A review with particular focus on Australia. Agric. Ecosyst. Environ. 155, 70–77. https://doi.org/10.1016/j.agee.2012.04.015.
- Schlatter, D.C., Kahl, K., Carlson, B., Huggins, D.R., Paulitz, T., 2020. Soil acidification modifies soil depth-microbiome relationships in a no-till wheat cropping system. Soil Biol. Biochem. 149, 107939 https://doi.org/10.1016/j.soilbio.2020.107939.
- Biol. Biochem. 149, 107939 https://doi.org/10.1016/j.soilbio.2020.107939.
  Schroder, J.L., Zhang, H., Girma, K., Raun, W.R., Penn, C.J., Payton, M.E., 2011. Soil acidification from long-term use of nitrogen fertilizers on winter wheat. Soil Sci. Soc. Am. J. 75, 957–964. https://doi.org/10.2136/sssaj2010.0187.
- Serebrennikov, D., Thorne, F., Kallas, Z., McCarthy, S.N., 2020. Factors influencing adoption of sustainable farming practices in Europe: a systemic review of empirical literature. SUSTAINABILITY 12, 9719. https://doi.org/10.3390/su12229719.
- Shao, G., Cheng, H., Dai, H., Zhang, H., Ai, J., Liu, K., Li, Z., Zamanian, K., Qian, X., 2022. Nitrogen uptake and utilization of two maize hybrids with contrasting nitrogen use efficiencies depending on fertilization amount. Arch. Agron. Soil Sci. 0, 1–16. https://doi.org/10.1080/03650340.2022.2142573.
- Sharififar, A., Minasny, E., Arrouays, D., Boulonne, L., Chevallier, T., van Deventer, P., Field, D.J., Gomez, C., Jang, H.-J., Jeon, S.-H., Koch, J., McBratney, A.B., Malone, B. P., Marchant, B.P., Martin, M.P., Monger, C., Munera-Echeverri, J.-L., Padarian, J., Pfeiffer, M., Richer-de-Forges, A.C., Saby, N.P.A., Singh, K., Song, X.-D., Zamanian, K., Zhang, G.-L., van Zijl, G., 2023. Soil inorganic carbon, the other and equally important soil carbon pool: distribution, controlling factors, and the impact of climate change. In: Advances in Agronomy. Academic Press. https://doi.org/ 10.1016/bs.agron.2022.11.005.
- Shi, S., Zhang, Q., Lou, Y., Du, Z., Wang, Q., Hu, N., Wang, Y., Gunina, A., Song, J., 2021. Soil organic and inorganic carbon sequestration by consecutive biochar application: results from a decade field experiment. Soil Use Manag. 37, 95–103. https://doi.org/ 10.1111/sum.12655.
- Slessarev, E.W., Lin, Y., Bingham, N.L., Johnson, J.E., Dai, Y., Schimel, J.P., Chadwick, O. A., 2016. Water balance creates a threshold in soil pH at the global scale. Nature 540. https://doi.org/10.1038/nature20139, 567-+.
- de Soto, I.S., Virto, I., Barré, P., Fernández-Ugalde, O., Antón, R., Martínez, I., Chaduteau, C., Enrique, A., Bescansa, P., 2017. A model for field-based evidences of the impact of irrigation on carbonates in the tilled layer of semi-arid Mediterranean soils. Geoderma 297, 48–60. https://doi.org/10.1016/j.geoderma.2017.03.005.
- de Soto, I.S., Zamanian, K., Urmeneta, H., Enrique, A., Virto, I., 2022. 25 years of continuous sewage sludge application vs. mineral fertilizers on a calcareous soil affected pH but not soil carbonates. Front. Soil Sci. 2.
- de Soto, I.S., Itarte, M., Virto, I., López, A., Gómez, J., Enrique, A., 2023. Evaluation of the use of a material with struvite from a wastewater treatment plant as N fertilizer in acid and basic agricultural soils. Agriculture 13, 999. https://doi.org/10.3390/ agriculture13050999.
- Stahr, K., Kandeler, E., Herrmann, L., Streck, T., 2016. Bodenkunde und Standortlehre, 3. überarb. Aufl. ed. utb GmbH, Stuttgart.

- Ste-Marie, C., Paré, D., 1999. Soil, pH and N availability effects on net nitrification in the forest floors of a range of boreal forest stands. Soil Biol. Biochem. 31, 1579–1589. https://doi.org/10.1016/S0038-0717(99)00086-3.
- Tang, C., Weligama, C., Sale, P., 2013. Subsurface soil acidification in farming systems: Its possible causes and management options. In: Xu, J., Sparks, D.L. (Eds.), Molecular Environmental Soil Science, Progress in Soil Science. Springer, Netherlands, Dordrecht, pp. 389–412. https://doi.org/10.1007/978-94-007-4177-5\_13.
- Tao, J., Raza, S., Zhao, M., Cui, J., Wang, P., Sui, Y., Zamanian, K., Kuzyakov, Y., Xu, M., Chen, Z., Zhou, J., 2022. Vulnerability and driving factors of soil inorganic carbon stocks in Chinese croplands. Sci. Total Environ. 825, 154087 https://doi.org/ 10.1016/j.scitotenv.2022.154087.
- Tian, D., Niu, S., 2015. A global analysis of soil acidification caused by nitrogen addition. Environ. Res. Lett. 10, 024019 https://doi.org/10.1088/1748-9326/10/2/024019.
- Tian, X., Engel, B.A., Qian, H., Hua, E., Sun, S., Wang, Y., 2021. Will reaching the maximum achievable yield potential meet future global food demand? J. Clean. Prod. 294, 126285 https://doi.org/10.1016/j.jclepro.2021.126285.
- Tian, Y., Wang, Q., Gao, W., Luo, Y., Wu, L., Rui, Y., Huang, Y., Xiao, Q., Li, X., Zhang, W., 2022. Organic amendments facilitate soil carbon sequestration via organic carbon accumulation and mitigation of inorganic carbon loss. Land Degrad. Dev. 33, 1423–1433. https://doi.org/10.1002/ldr.4248.
- Vanstraalen, N., Bergema, W., 1995. Ecological risks of increased bioavailability of metals under soil acidification. Pedobiologia 39, 1–9.
- de Vries, W., Klijn, J.A., Kros, J., 1994. Simulation of the long-term impact of atmospheric deposition on dune ecosystems in the Netherlands. J. Appl. Ecol. 31, 59–73. https://doi.org/10.2307/2404599.
- Wallin, M.B., Grabs, T., Buffam, I., Laudon, H., Agren, A., Oquist, M.G., Bishop, K., 2013. Evasion of CO<sub>2</sub> from streams - the dominant component of the carbon export through the aquatic conduit in a boreal landscape. Glob. Chang. Biol. 19, 785–797. https:// doi.org/10.1111/gcb.12083.
- Wang, C., Xie, Y., Tan, Z., 2024. Soil potassium depletion in global cereal croplands and its implications. Sci. Total Environ. 907, 167875 https://doi.org/10.1016/j. scitotenv.2023.167875.
- Wang, X.J., Xu, M.G., Wang, J.P., Zhang, W.J., Yang, X.Y., Huang, S.M., Liu, H., 2014. Fertilization enhancing carbon sequestration as carbonate in arid cropland: assessments of long-term experiments in northern China. Plant Soil 380, 89–100. https://doi.org/10.1007/s11104-014-2077-x.
- Wang, Y., Yao, Z., Zhan, Y., Zheng, X., Zhou, M., Yan, G., Wang, L., Werner, C., Butterbach-Bahl, K., 2021. Potential benefits of liming to acid soils on climate change mitigation and food security. Glob. Chang. Biol. 27, 2807–2821. https://doi. org/10.1111/gcb.15607.
- Wang, Y., Joseph, S., Wang, X., Weng, Z.H., Mitchell, D.R.G., Nancarrow, M., Taherymoosavi, S., Munroe, P., Li, G., Lin, Q., Chen, Q., Flury, M., Cowie, A., Husson, O., Van Zwieten, L., Kuzyakov, Y., Lehmann, J., Li, B., Shang, J., 2023. Inducing inorganic Carbon accrual in subsoil through biochar application on calcareous topsoil. Environ. Sci. Technol. https://doi.org/10.1021/acs.est.2c06419.
- West, T.O., McBride, A.C., 2005. The contribution of agricultural lime to carbon dioxide emissions in the United States: dissolution, transport, and net emissions. Agric. Ecosyst. Environ. 108, 145–154. https://doi.org/10.1016/j.agee.2005.01.002.
- Wu, H., Guo, Z., Gao, Q., Peng, C., 2009. Distribution of soil inorganic carbon storage and its changes due to agricultural land use activity in China. Agric. Ecosyst. Environ. 129, 413–421. https://doi.org/10.1016/j.agee.2008.10.020.
- Wu, Z., Sun, X., Sun, Y., Yan, J., Zhao, Y., Chen, J., 2022. Soil acidification and factors controlling topsoil pH shift of cropland in Central China from 2008 to 2018. Geoderma 408, 115586. https://doi.org/10.1016/j.geoderma.2021.115586.
- Xing, W., Lu, X., Ying, J., Lan, Z., Chen, D., Bai, Y., 2022. Disentangling the effects of nitrogen availability and soil acidification on microbial taxa and soil carbon dynamics in natural grasslands. Soil Biol. Biochem. 164, 108495 https://doi.org/ 10.1016/j.soilbio.2021.108495.

- Xu, J., Cai, H., Wang, Xiaoyun, Ma, C., Lu, Y., Ding, Y., Wang, Xiaowen, Chen, H., Wang, Y., Saddique, Q., 2020. Exploring optimal irrigation and nitrogen fertilization in a winter wheat-summer maize rotation system for improving crop yield and reducing water and nitrogen leaching. Agric. Water Manag. 228, 105904 https://doi. org/10.1016/j.agwat.2019.105904.
- Yang, Z.-B., Rao, I.M., Horst, W.J., 2013. Interaction of aluminium and drought stress on root growth and crop yield on acid soils. Plant Soil 372, 3–25. https://doi.org/ 10.1007/s11104-012-1580-1.
- Yu, P., Li, X., White, P.J., Li, C., 2015. A large and deep root system underlies high nitrogen-use efficiency in maize production. PLoS One 10, e0126293. https://doi. org/10.1371/journal.pone.0126293.
- Yu, Z., Chen, H.Y.H., Searle, E.B., Sardans, J., Ciais, P., Peñuelas, J., Huang, Z., 2020. Whole soil acidification and base cation reduction across subtropical China. Geoderma 361, 114107. https://doi.org/10.1016/j.geoderma.2019.114107.
- Zamanian, K., Kuzyakov, Y., 2019. Contribution of soil inorganic carbon to atmospheric CO2: more important than previously thought. Glob. Chang. Biol. 25, e1–e3. https:// doi.org/10.1111/gcb.14463.
- Zamanian, K., Kuzyakov, Y., 2022. Soil inorganic carbon: Stocks, functions, losses and their consequences. In: Rumpel, C. (Ed.), Understanding and Fostering Soil Carbon Sequestration. Burleigh Dodds Science Publishing Limited, Philadelphia.
- Zamanian, K., Zarebanadkouki, M., Kuzyakov, Y., 2018. Nitrogen fertilization raises CO2 efflux from inorganic carbon: a global assessment. Glob. Chang. Biol. 24, 2810–2817.
- Zamanian, K., Zhou, J., Kuzyakov, Y., 2021. Soil carbonates: the unaccounted, irrecoverable carbon source. Geoderma 384, 114817.
- Zeng, M., de Vries, W., Bonten, L.T.C., Zhu, Q., Hao, T., Liu, X., Xu, M., Shi, X., Zhang, F., Shen, J., 2017. Model-based analysis of the long-term effects of fertilization management on cropland soil acidification. Environ. Sci. Technol. 51, 3843–3851. https://doi.org/10.1021/acs.est.6b05491.
- Zhang, F., Jin, Q., Peng, H., Zhu, T., 2021a. Soil acidification in moso bamboo (Phyllostachys edulis) forests and changes of soil metal ions (cu, Pb) concentration. Arch. Agron. Soil Sci. 67, 1799–1808. https://doi.org/10.1080/ 03650340.2020.1811237.
- Zhang, X., Davidson, E.A., Mauzerall, D.L., Searchinger, T.D., Dumas, P., Shen, Y., 2015. Managing nitrogen for sustainable development. Nature 528, 51. https://doi.org/ 10.1038/nature15743.
- Zhang, X., Razavi, B.S., Liu, J., Wang, G., Zhang, Xucheng, Li, Z., Zhai, B., Wang, Z., Zamanian, K., 2021b. Croplands conversion to cash crops in dry regions: consequences of nitrogen losses and decreasing nitrogen use efficiency for the food chain system. Land Degrad. Dev. 32, 1103–1113. https://doi.org/10.1002/ldr.3680.
- Zhao, H., Yu, L., Yu, M., Afzal, M., Dai, Z., Brookes, P., Xu, J., 2020. Nitrogen combined with biochar changed the feedback mechanism between soil nitrification and cd availability in an acidic soil. J. Hazard. Mater. 390, 121631 https://doi.org/ 10.1016/j.jhazmat.2019.121631.
- Zheng, X., Yan, X., Qin, G., Zhou, R., Wu, J., Wei, Z., 2021. Soil acidification and phosphorus enrichment enhanced silicon mobility in a Hydragric Anthrosol. J. Soils Sediments 21, 3107–3116. https://doi.org/10.1007/s11368-021-03017-7.
- Zhu, Q., Liu, X., Hao, T., Zeng, M., Shen, J., Zhang, F., De Vries, W., 2018. Modeling soil acidification in typical Chinese cropping systems. Sci. Total Environ. 613–614, 1339–1348. https://doi.org/10.1016/j.scitotenv.2017.06.257.
- Zhu, Q., Liu, X., Hao, T., Zeng, M., Shen, J., Zhang, F., de Vries, W., 2020. Cropland acidification increases risk of yield losses and food insecurity in China. Environ. Pollut. 256, 113145 https://doi.org/10.1016/j.envpol.2019.113145.
  Zhu, X., Ros, G.H., Xu, M., Cai, Z., Sun, N., Duan, Y., de Vries, W., 2023. Long-term
- Zhu, X., Ros, G.H., Xu, M., Cai, Z., Sun, N., Duan, Y., de Vries, W., 2023. Long-term impacts of mineral and organic fertilizer inputs on nitrogen use efficiency for different cropping systems and site conditions in southern China. Eur. J. Agron. 146, 126797 https://doi.org/10.1016/j.eja.2023.126797.